




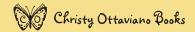




- 1. Cut out the squares below along the dotted lines (or ask an adult to help!).
- 2. Flip all the pictures face down on a table and mix them around.
- 3. With a friend, take turns flipping over squares to try and match two of the same picture.
- 4. Whoever has the most pairs at the end is the winner!










## What You'll Need

paper plate • construction paper pre-cut into fun shapes • scissors crayons/markers • glue stick • stickers (optional)

## **Instructions:**


1. Color the center of your paper plate red.



4. Add additional toppings with stickers.




2. Apply glue to the center of your paper plate.



5. Color around the edge of your pizza to give it a fun crust.



3. Add your construction paper toppings to your plate.



6. Share your pizza with new friends!

